

# A Comparative Analysis of Lake Ontario, Canada and Lake Garda, Italy: **Effects of Microplastic Pollution and Policy Analysis of Each Region** By: Tiara Mullick | Supervisor: Dr. Harvey Shear | Course Coordinators: Dr. Maddalena & Dr. Toh | **SSM1100Y: Research Paper Course**

### **INTRODUCTION & BACKGROUND**

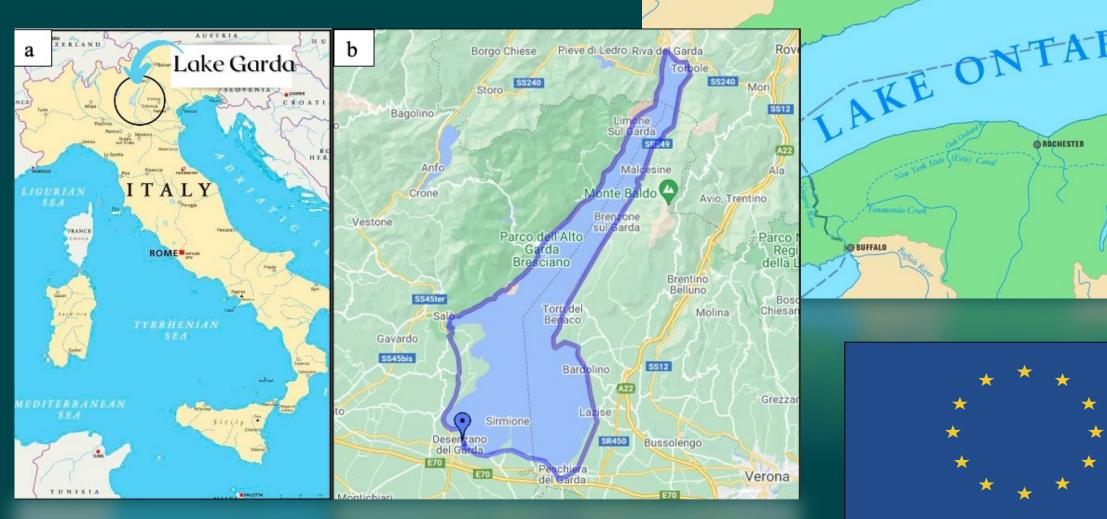
- Ubiquitous nature of plastics has resulted in one of the most complex environmental problems to solve globally; plastics are persistent organic pollutants (POPs), incapable of biodegrading naturally, leading to microplastic (MP) pollution
- Although freshwater MP pollution is a fairly novel area of study compared to marine environments, it is equally important to study freshwater sources
- Freshwater systems are especially valuable to humans as a source of drinking water, given that there is only 1% of usable freshwater and about 21% of the global freshwater resides in the Great Lakes
- Conducting a comparative analysis between Lake Ontario and Lake Garda, could aid in determining further causes of MP pollution, trophic implications, and cumulative impacts on ecosystem services

### **RESEARCH OBJECTIVE & QUESTIONS**

- Lake Ontario and Garda were selected because they both have significant MP pollution, are
- both situated in urban areas, and both were formed by glacial action after the last Ice Age • **Objective** is to see how MP impact **varies**, depending on the characteristics of the two lakes which differ in their residence times, drainage basin, transport mechanisms, overall geomorphological characteristics and jurisdictions with different regulatory regimes:
  - 1. What are the sources, transport mechanisms, and chemical composition of MPs in Lake Ontario and Garda?

  - 2. In what ways have MPs impacted aquatic organisms in each region? 3. How do the impacts of MPs differ or are similar to each other based on each study area?
  - 4. What are the similarities and differences with MP policy and management within the two regions at all levels of government and have the management solutions in each region worked or not worked? What are some other possible solutions?

### Canada +



## **METHODOLOGY**

- Consists of a comprehensive literature review of nearly **136** published studies and scholarly journals in the last 5-10 years, containing scientific publications, case studies, web pages, policy briefs, and policy reports.
- Keywords used to search for articles include: 'MPs in Lake Garda & Ontario', 'policies to manage MPs in Lake Garda & Ontario', law and policy of MPs in Italy', 'law and policy of MPs in Canada', 'European policies of MP pollution',

## LITERATURE REVIEW FINDINGS

### PART 1: MICROPLASTIC POLLUTION IN LAKE ONTARIO AND GARDA

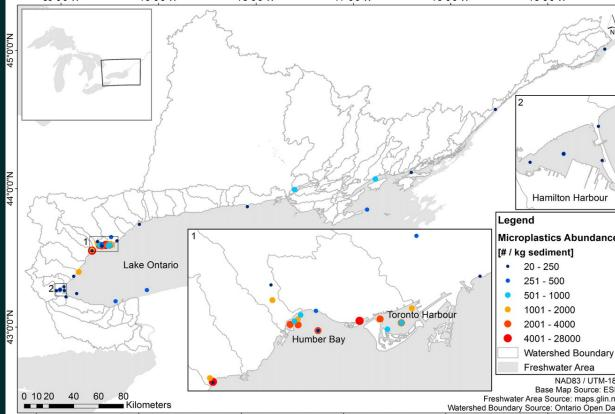


Figure 1: MPs abundance in Lake Ontario for 50 study sites. The inset shows the Greater Toronto Area in detail (source: A. Ballent et al., 2016).

#### igure 4: a) Abundance of

MP for beach, tributary and nearshore sediments of Lake Ontario with error bars. Relative abundance of fibers, fragments, and beads (source: A. Ballent et

al., 2016).

Garda

### PART 2: POLICY ANALYSIS OF LAKE ONTARIO AND GARDA

#### consultation open for feedbac release of pre-production plastic pellets during their entire life-cvd ntribute to the public consultation st stakeholder workshop on additional sources of microplastic nd out more 30 November - 1 Call for evidence for an impact assessmen ntribute to the call for evidence Second stakeholder workshop for study 'Cost-benefit analysis of policy second stakeholder workshop will take place virtually on 22 November nthetic textiles), 24 November (tyre abrasion) and 25 November (plastic pelle 16 September 2021 First stakeholder workshop for study 'Cost-benefit analysis of poli neasures reducing unintentional releases of microplastics egister to be a stakehold nd out more Publication of the new circular economy action pl 11 March 202 uding specific measures on microplastics, in particular the restriction ntionally added microplastics and measures 11 December 2019 Publication of the European Green De uding a new initiative to address the

**Figure 5:** Timeline for upcoming EU directive on MPs (source: European Commission, n.d.-d)

January - 15 March 2022	<mark>0</mark>	Web-based public consultation on a "Policy framework on biobased, biodegradable and compostable plastics"
		Respond to the consultation by clicking <u>here</u> .
11 March 2020	Ó.	Publication of the new circular economy action plan
		Including a policy framework for bio-based plastics and biodegradable or compostable plastics
11 December 2019	0	Publication of the European Green Deal
		Announcing that a policy framework for bio-based plastics and biodegradable or compostable plastics would be introduced under the circular economy action plan

**Figure 6:** Timeline for upcoming policy framework on bio-based, biodegradable, and compostable plastics (source: European Commission, n.d.-a)

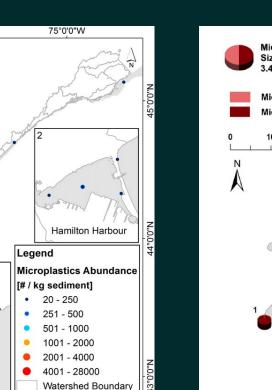


Figure 2: MP abundance in 5 studied beached of Lake Garda (source: Imhof et al., 2018)

- Lake Garda drainage basin < Ontario
- Fibers more abundant in Lake Ontario, compared to Lake Garda (fragments)
- Brown bullhead and white sucker from Lake Ontario ingested greater amounts of MPs; salmon and birds have also been affected by MP pollution through litter or trophic transfer • Fluorescent debris found in California blackworms in Lake

Categories of single-use plastics	Criteria
Environmentally problematic	<ul> <li>the SU data, o</li> <li>the SU by wild</li> </ul>
Value-recovery problematic	<ul> <li>the SU</li> <li>the SU package</li> <li>barrier</li> </ul>

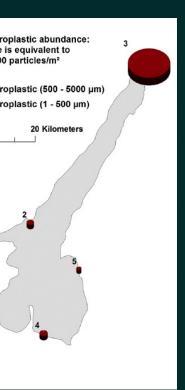
#### **Table 2:** Cost-benefit analysis of the 6 categories of SUPs (source; Government of Canada, 2021a).

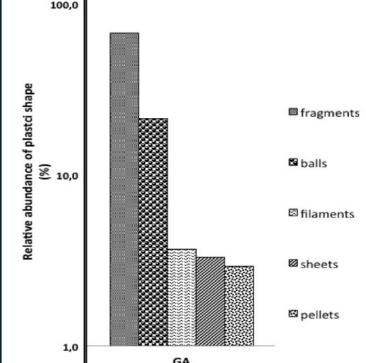
olicy design and activities hibition on six categories of SUPs Decreased quantity (and tonnad SUPs entering waste stream or l in the environment Associated increased quantity ( from substitutes to SUPs enterin environment

#### ecord keepind ompliance promotio forcement activities

- Directive







**Figure 3:** Composition of MPs by shape collected in Lake Garda (source: Sighicelli et al., 2018)

#### • Lake Ontario MP > Garda MP

- MP abundance in nearshore and beach regions due to proximity of river outlets in both
- Lake Ontario population > Garda
- Lake Ontario residence time < Garda
- Polyethylene most abundant type of plastic in both

**Table 1:** Characteristics of SUPs (source: Government of Canada, 2021a)

- P is prevalent in natural or urban environments, according to citizen science, civil society
- or municipal litter audit data JP is known or suspected to cause environmental harm (e.g. risk of ingestion or entanglement
- P hampers recycling systems or wastewater treatment systems
- UP has a low or very low recycling rate (i.e. lower than the average recycling rate for plastic ging, from 0–22%)
- ers exist to increasing the recycling rate

	Costs	Benefits
s, resulting in ge) of plastic waste from becoming plastic pollution and tonnage) of waste ng waste stream and the	Economic costs: • Substitution cost • Secondary-use cost • Waste management cost Environmental and social impacts: • Life cycle assessment • Potential perceived utility loss (from consumer preferences)	<ul> <li>Reduced risk of injury or death to wildlife and improved habitat quality</li> <li>Increased enjoyment of ecological goods and services</li> <li>Avoided terrestrial litter clean-up cost</li> <li>Avoided marine pollution cost</li> </ul>
	Administrative costs	N/A
	Government costs	N/A
	Government costs	N/A

 Canada in the process of banning single-use plastics (SUP) • Cost-benefit of plastics; the benefit of reusables outweighs the cost due to their longevity and durability

• Italy as EU member has policies in place amending: Packaging and Packaging Waste Directive 1994, SUP Directive 2019, the Plastic Bags Directive 2015, and Marine Strategy Framework

• Upcoming EU policy on MPs and biodegradables

### **PART 1: MICROPLASTIC POLLUTION**

- MP sources: Anthropogenic littering, urban runoff, and wastewater treatment plants
- Higher concentrations of MPs in Toronto Harbour (Ontario) and Riva-Torbole (Garda) near wastewater plants

### PART 2: POLICY ANALYSIS

- Both Italy and Canada have banned microbeads in 2020 and 2018 respectively
- Canada's SUPs Prohibition Regulation under CEPA 1999 intending to take force in late 2022
- Italy banned lightweight plastic bags and implemented a plastic tax in 2018
- Italy implemented Save the Sea (Salva Mare) directive to amend EUs Marine Strategy Framework Directive and Italy's Green economy law, Law No. 221, 2015
- Implemented Canada-wide Strategy on Zero Plastic Waste in 2018 to divert 75% of plastic waste by 2030 and have 50% of recyclable content
- Italy requires grocery bags be made of 30% recycled material with EU's directive on Packaging and Packaging Waste
- The City of Toronto, Hamilton, and TRCA offers educational programs on the 3Rs while Italy educates citizens through the Italian Marine Strategy Framework Directive Programme and Ocean Literacy program

- Both countries are committed to Ocean Plastic Charter 2018, MARPOL 1973, the Basel Convention 1989, and the Stockholm Convention on Persistent Organic Pollutants 2001
- Requirement to manage consumer habits, reduce cost for recycled plastics vs. virgin plastics, incentivize R&D, standardize and harmonize plastic content through an extended producer responsibility framework and model recycling systems
- Use comprehensive quantitative and qualitative details by harmonizing waste strategies, including specific national indicators, and monitoring and sampling freshwater sources
- Requires businesses and producers to include the chemical composition and correct disposal mechanisms of their plastic products in the form of a label or QR code
- Recommend research on substitutes to plastics as costly and poses sustainability issues such as greater carbon footprint, deforestation rates, and impacts on marginalized communities • Having minimum requirements, certain % of recyclable content as implemented by Italy and
- Canada, as part of product design, can help with achieving higher circularity

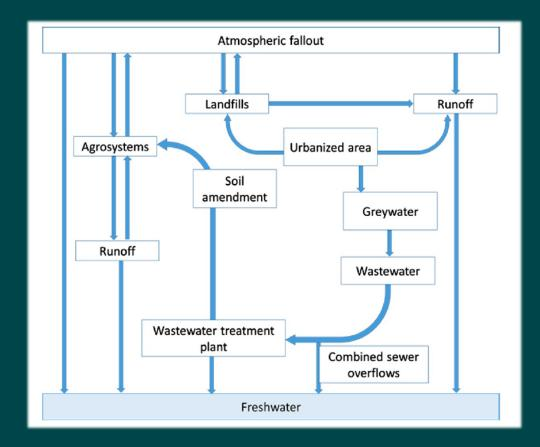
#### REFERENCES

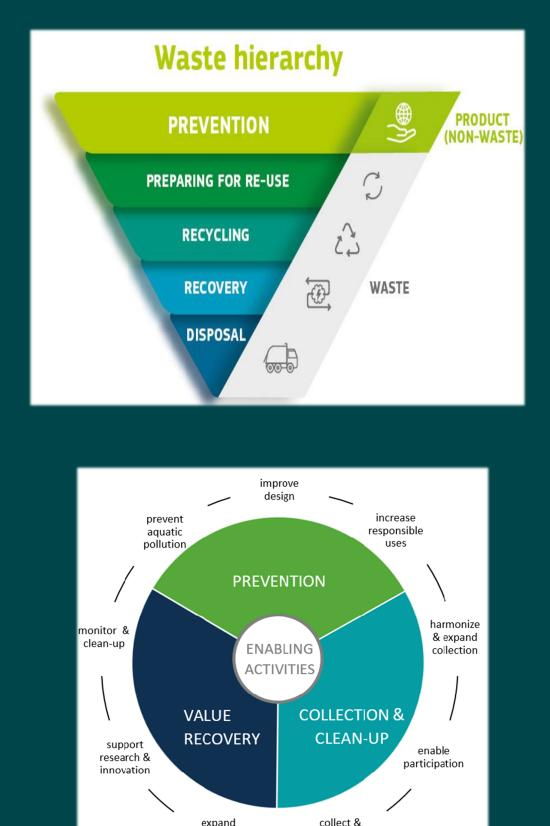
110(1), 383-395 Water Research, 75, 63–82. https://doi.org/10.1016/j.watres.2015.02.012 • Environment and Climate Change Canada. (2021). Government of Canada moving forward with banning harmful single-use plastics.

https://doi.org/10.1016/j.watres.2020.115623 530–537. https://doi.org/10.1016/j.scitotenv.2017.08.300 • UNEP. (2020). Tackling Plastic Pollution: Legislative Guide for the Regulation of Single-Use Plastic Products.

https://wedocs.unep.org/bitstream/handle/20.500.11822/34570/PlastPoll.pdf.pdf?sequence=3&isAllowed=y

## **DISCUSSION: COMPARATIVE ANALYSIS**





sort all

## **CONCLUSION & KEY TAKEAWAYS**

- Ballent, A., Corcoran, P. L., Madden, O., Helm, P. A., & Longstaffe, F. J. (2016). Sources and sinks of microplastics in Canadian Lake Ontario nearshore, tributary and beach sediments. Marine Pollution Bulletin, • Dris, R., Imhof, H. K., Löder, M. G. J., Gasperi, J., Laforsch, C., & Tassin, B. (2018). Chapter 3: Microplastic contamination in freshwater systems: Methodological challenges, occurrence and sources. In Microplastic Contamination in Aquatic Environments: An Emerging Matter of Environmental Urgency (pp. 51–93). Elsevier. https://doi.org/10.1016/B978-0-12-813747-5.00003-5
- Eerkes-Medrano, D., Thompson, R. C., & Aldridge, D. C. (2015). Microplastics in freshwater systems: A review of the emerging threats, identification of knowledge gaps and prioritisation of research needs
- forward-with-banning-harmful-single-use-plastics0.html • European Commission. (n.d.-b). Microplastics. Retrieved February 23, 2022, from https://ec.europa.eu/environment/topics/plastics/microplastics\_en
- Government of Canada. (2018). Microbeads. https://www.canada.ca/en/health-canada/services/chemical-substances/other-chemical-substances-interest/microbeads.html • Grbić, J., Helm, P., Athey, S., & Rochman, C. M. (2020). Microplastics entering northwestern Lake Ontario are diverse and linked to urban sources. Water Research, 174.
- Imhof, H. K., Wiesheu, A. C., Anger, P. M., Niessner, R., Ivleva, N. P., & Laforsch, C. (2018). Variation in plastic abundance at different lake beach zones A case study. Science of the Total Environment, 613–614,